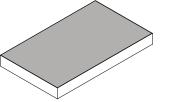
# **Collection Characteristics**

## The Core of the Product



- Logiflex uses thermally fused laminate and high pressure laminate to build its case good products;
- Both high pressure laminate and thermally fused laminate products are constructed from a ANSI A208 Approved standards. Logiflex chooses to use Uniboard M-2 materials that have a density range of 630-710 kg/m3; a thickness tolerance of +/ 0.200mm to +/- 0.100mm for precision, screw holding face at a rate of 202 lbs, a core value of 180 lbs and an emissions record of less that 0.09 ppm.

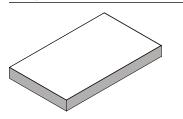
Tops, Legs, Fronts and Backs



- All Millenium tops are 1" thick thermally fused laminate or 1-1/16" high pressure laminate with 45-lb/cu ft density industrial grade composite wood core;
- Legs are 1" thick thermally fused laminate with 45-lb/cu ft density industrial grade composite wood core; • Fronts and backs are 5/8" thick thermally fused laminate with 45-lb/cu ft density high density particle board.

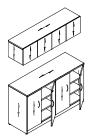
Logiflex offers a wide selection of laminate colors available. Consult the complete Color and Finishes Guide

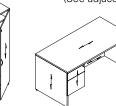
Edges



- Surfaces are finished with 1.5 mm heat sealed PVC edge banding in a choice of matching or complimentary colors;
- Non-showing surfaces are finished with 0.5 mm heat sealed PVC edge banding.

Wood Grain

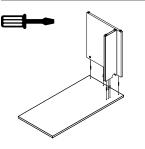




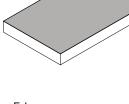
• Wood grain runs lengthwise on surfaces and vertically on drawers, doors and legs. (See adjacent images for wood grain direction placements).

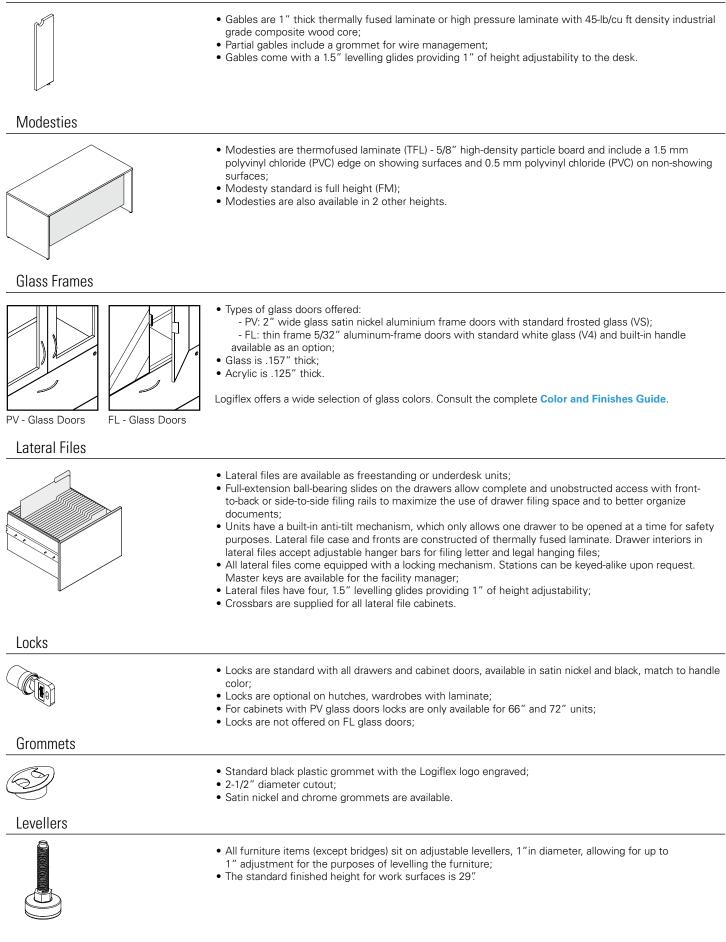
Assembly

logiflex.ca

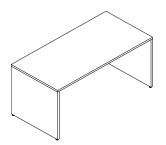


• All casegood products with the exception of empty desk shells and empty returns are delivered assembled; • All tables with the exception of extended corner tables are delivered disassembled.





## Desks



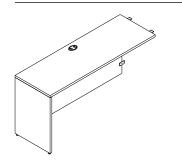
#### **Manufacturing Standards:**

- · Desks consist of a work surface with two full end gables and modesty;
- Desks are delivered assembled with the exception of empty shells;
- Desks dimensions are:
  - Rectangular desks : 48" to 84" wide and 30" to 36" deep;
  - Convex desks : 60" to 84" wide and 30", 36" and 42" deep;
  - Extended desks : 66" to 84" wide and 48" and 54" deep;
  - Standard height is 29".
- Modesties:
  - Modesty standard is full height (FM);
  - Flush modesty for 24" desks;
  - 4-5/8" modesty recess for 30" desks;
  - 6" modesty recess for 36" desks;
- Levellers for height adjustment;
- · Many desks offer factory installed pedestals and file drawers which include locks;
- Drawers have PVC extrusion for lateral opening of drawers;

#### Options:

- Short modesty (PM: 10") and medium modesty (SM: 18.5");
- Some desks offer a straight or curved minister modesty;
- Handles are offered as an option, consult the Logiflex Color & Finishes Guide;
- Grommets are offered as an option on all desks with a choice of positions.

## Returns



#### **Manufacturing Standards:**

- Returns consist of a work surface with one full end gable and modesty;
- Returns are delivered assembled with the exception of empty and reversible empty returns;
- Flush plates are included for installation to a free standing unit;
- Return dimensions are:
   30" to 60" wide and 20" to 24" deep;
  - Return pedestals range from 30" to 42" wide;
  - Standard height is 29"
- · Levellers for height adjustment;
- Modesties are flush on all returns, the standard is full height (FM);
- Many returns offer factory installed pedestals and file drawers which include locks;
- Pedestal drawers have PVC extrusion for lateral opening of drawers;
- HJAB handles are standard only on returns with combination pedestals;
- Grommet.

#### **Options:**

- Short modesty (PM: 10") and medium modesty (SM: 18.5");
- Handles are offered as an option, consult the Logiflex Color & Finishes Guide;
- · Choice of grommet styles and positions.

#### Note:

- Returns are not compatible with lateral tables due to differences in the direction of the wood grain as well as the thickness of the modesty panel.
- To add or change handles other than the standard HJAB, consult the Color and Finishes Guide.

## Bridges and Connection Tops



#### Manufacturing Standards:

- Bridges consist of a work surface and are delivered disassembled;
- Flush plates are included for installation to a free standing unit;
- Dimensions are:
  - Bridges range from 36" to 48" wide and 20" to 24" deep; - Connection tops range from 13" x 13" to 36" x 36".
- Modesties:
  - Bridges with modesties, standard is full height (FM);
  - Modesties are flush on bridges.
- Grommet.

#### Options:

- Short modesty (PM: 10") and medium modesty (SM: 18.5");
- Choice of grommet positions.

Note: Bridges are not compatible with lateral tables due to differences in the direction of the wood grain as well as the thickness of the modesty panel.



#### Manufacturing Standards:

- Free standing D, P, R and Q tables consist of a work surface with either one or 2 metal legs and one full end gables with or without a modesty;
- Table dimensions are:
  - Arched tables: 60" to 84" wide and 42" to 48" deep;
  - D, P, R and Q tables: 54" to 84" wide and 30" to 36" deep;
  - Extended tables: 60" to 84" wide and 48" and 54" deep;
  - Lateral tables: 24" to 84" wide and 20" to 36" deep;
  - Standard height is 29" and include levellers for height adjustment.
- Tables with modesties, the standard is full height (FM);
- Modesties are recessed:
  - 4-5/8" modesty recess for 30" desks;
  - 6" modesty recess for 36" desks.
- Corner tables offer full or half leg bases on either the left or right or both sides;
- Lateral tables offer a choice of full or a half leg on either the right or left side;
- Grommet offered on free-standing tables only.

#### Options:

- A 12" fixed shelf can be added 16" below the work surface as an option;
- Tables with modesties, short modesty (PM: 10") and medium modesty (SM: 18.5");
- Corner, extended corner and lateral tables offer a choice of grommet positions.

#### Note:

- D, P, R and Q tables are not compatible with lateral tables, due to difference in the direction of wood grain and the thickness of the end gable;
- · A wide selection of metal leg styles is offered.

## Pedestals and Cabinets



#### Manufacturing Standards:

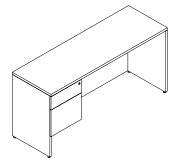
- Pedestals and cabinets consist of a closed storage unit with either drawers or doors;
- Tops are 5/8" thick thermally fused laminate;
- Pedestals, file drawers and cabinets include locks;
- HJAB handles are standard on all cabinets;
- Mobile pedestals include a PVC extrusion for lateral opening of drawers;
- Cabinets with doors include 1 adjustable shelf;
- File drawers and lateral file cabinets can accomodate both letter and legal format files;
- Drawer bottoms are 1/8" black masonite;
- Crossbars are supplied for all lateral file cabinets.

#### Options:

- Legal format drawers for independant and factory installed D, E and F pedestals;
- Handles are offered as an option on pedestals, consult the Logiflex Color & Finishes Guide;
- Metal legs can be added under cabinets.

Note: For handles other than the standard HJAB, consult the Color and Finishes Guide.

## Credenzas



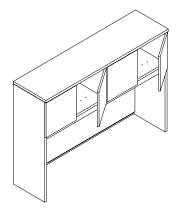
## Manufacturing Standards:

- Credenzas consist of a surface and one or more closed storage units with either drawers of doors;
  - Credenza dimensions are:
    - 54" to 84" wide and 20" to 24" deep;
    - Standard height is 29", the server credenza is 36" H;
- Cabinets with doors include 1 adjustable shelf for 20" H units and 2 adjustable shelves for 36" H units;
- Modesties:
  - Credenzas with modesties, the standard is full height (FM);
    - Flush Modesty;
- Credenza file drawers and cabinets include locks;
- HJAB handles are standard only on credenzas with combination pedestals;
- File drawers and lateral file cabinets can accomodate both letter and legal format files;
- Drawer bottoms are 1/8" black masonite;
- Crossbars are supplied for all lateral file cabinets.

#### Options:

- Short modesty (PM: 10") and medium modesty (SM: 18.5");
- Handles are offered as an option on pedestals, consult the Logiflex Color & Finishes Guide;
  - Grommets and choice of grommet positions.

Note: To add or change handles other than the standard HJAB, consult the Color and Finishes Guide.



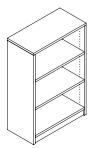
### Manufacturing Standards:

- Hutches are storage units that are either affixed to the wall or include supporting legs and may or may not have doors;
- Hutch dimensions are:
  - All hutches are 16" deep;
  - Cabinet Hutches range from: 18" to 24" wide and 30" to 42" wide;
  - Wall and Desk Hutches : 30" to 84";
  - Heights offered are 37", 43" and 55".
- There are 4 types of doors available:
  - Retractable doors;
  - Laminate doors: the number of doors vary depending on the length of the hutch or cabinet;
  - 2" wide glass satin nickel aluminium frame doors;
  - Thin frame 5/32" aluminum-frame doors.
- The number of doors vary depending on the length of the hutch or cabinet;
- Wall and desk may also have pigeon hole units;
- Wall hutch leg base standard is 2 full leg;
- Wall and desk hutches inlcude a task light concealer;
- Wall and desk hutches include pre-drilled holes for wire dividers;
- Desk hutches include flexible grommet on back;
- All wall hutches come standard with Z-Bars for wall mounting.

#### Options:

- Desk hutches offer the option to have a tackboard under the hutch unit;
- Locks are offered as an option on all hutches with the exception of thin framed glass doors models;
- Half legs;
- Selection of glass finishes and colors available;
- · Handles are offered as an option on all hutches with doors;
- Wire dividers.

## Bookcases



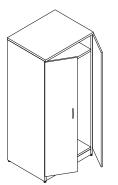
#### Manufacturing Standards:

- Bookcases are shelving units with adjustable shelves;
- 1" thick laminate shelves;
- Backs are either thermofused laminate (TFL) 5/8" high-density particle board or black Masonite;
- Bookcase dimensions are:
  - 30" or 36" wide and 12" 20" deep;
- Height ranges from 29" to 84" high;
- Shelves are adjustable and include brackets.

#### **Options:**

• Additional 1" thick laminate shelves.

## Wardrobes



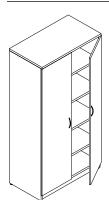
#### Manufacturing Standards:

- Wardrobes are upright storage units with doors, one fixed shelf and a clothes rail;
- Wardrobe dimensions are:
  - 30" to 42" wide and 20" to 24" deep;
  - Heights range from 29" to 84" high.
- Laminate or glass doors;
  Locks:
  - Standard on all laminate cabinets that are 72" or less;
  - Not available on thin framed glass doors models;
- Clothes rail;
- Wardrobes may include pedestals and adjustable shelves;
- Ventilation grill on the back;
- Handles:
  - HJAB handles are standard on wardrobes;
    - Thin frame doors include built-in aluminum handles.
- Shelf brackets are included.

#### **Options:**

- Metal legs are available;
- Locks offered as option on the 2" aluminium frame cabinet doors that are 72" or less.

Note: For handles other than the standard HJAB, consult the Color and Finishes Guide.



#### Manufacturing Standards:

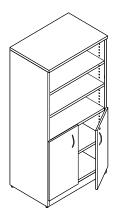
- Cabinets are upright storage units with doors adjustable shelves;
- Cabinet dimensions are:
  - 30" to 42" wide and 20" to 24" deep;
  - Heights range from 29" to 84" high.
- Cabinets include 1 adjustable shelf for 20" H units and 2 adjustable shelves for 36" H units;
- Laminate or glass doors;
- Adjustable shelves are standard and the number of shelves vary depending on height;
  - Locks:
    - Standard on all laminate cabinets that are 72" or less;
    - Not available on thin framed glass doors models;
  - Handles:
    - HJAB handles are standard;
    - Thin frame doors include built-in aluminum handles.
- Shelf brackets are included.

#### Options:

- Metal legs are available;
- · Additional 1" thick laminate shelves;
- Locks offered as option on the 2" aluminium frame cabinet doors that are 72" or less.

Note: For handles other than the standard HJAB, consult the Color and Finishes Guide.

## Multiple Units



#### Manufacturing Standards:

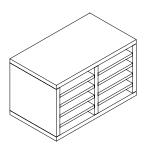
- Mutliple units are upright storage units with a combination of open or closed storage and shelving;
- Multiple unit dimensions are:
  - 30" to 42" wide and 20" to 24" deep;
  - Heights range from 29" to 84" high;
- Laminate or glass doors;
- Adjustable shelves are standard and the number of shelves vary depending on height;
  - Locks:
    - Standard on all laminate doors and drawers;
    - Not available on thin framed glass doors.
  - · Wardrobes include a ventilation grill on the back;
- Handles:
  - HJA are standard for multiple units;
  - Thin frame doors include built-in aluminum handles.
  - Drawer bottoms are 1/8" black masonite;
- Metal legs are available;
- Shelf brackets are included.

#### Options:

- · Additional 1" thick laminate shelves;
- Locks offered as option on the 2" aluminium frame cabinet doors that are 72" or less.

Note: For handles other than the standard HJA, consult the Color and Finishes Guide.

## Form Holders



- All Millenium form holders frames are 5/8" thick thermally fused laminate or 1-9/16" high pressure laminate with 45-lb/cu ft density industrial grade composite wood core;
- Frames for the smaller form holders F5 to F20 are are 5/8" laminate with 1.5 mm PVC edge;
- The frames for the larger form holders F30, F45 and F45B have 1" laminate with 1.5 mm PVC edge;
- The fixed shelves are 5/8" laminate with 1.5 mm PVC edge.

# Manufacturer Characteristics

# Warranty

Logiflex guarantees to the original purchaser that Logiflex products are free from defects in design, materials and workmanship for the product's lifetime, with certain exceptions.

You may consult the full warranty on the website: Logiflex Warranty

## Indoor Advantage Gold

Logiflex manufactures its products in North America and are certified for low chemical emissions with Indoor Advantage Gold.

As our product line is constantly evolving and expanding, we recommend that you visit logiflex.ca for updates.



**OOOIIFIOX** 1235 St-Roch N., Sherbrooke QC J1N 0H2 Canada T : 1.877.864.9323 | F : 1.800.474.7830 | logiflex.ca